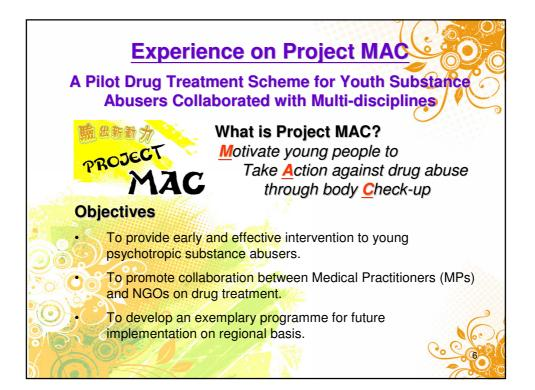


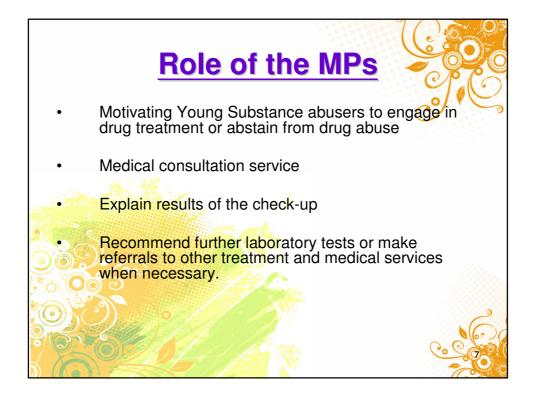


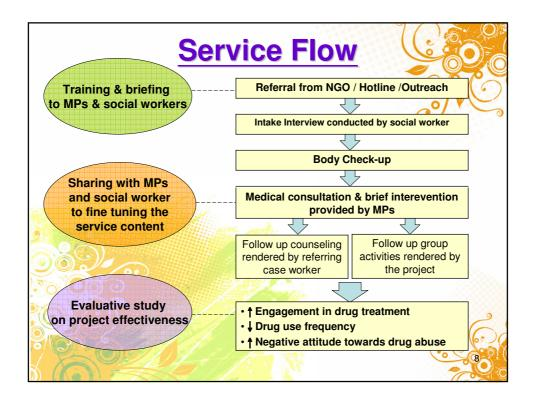
No.	Name of Agency / Centres	Serving District	Telephone
1	TWGHs CROSS Centre – Central Western, Southern and Islands District Office	Central Western, Southern & Islands	2884 028
2	TWGHs CROSS Centre – Eastern and Wanchai District Office	Eastern & Wanchai	2884 0282
3	Evergreen Lutheran Centre	Kwun Tong	2712 0097
4	Rainbow Lutheran Centre	Wong Tai Sin & Sai Kung	2330 8004
5	Hong Kong Christian Service PS33- Tsimshatsui Centre	Kowloon City & Yau Tsim Mong	2368 8269
6	Hong Kong Christian Service PS33 – Shamshuipo Centre	Shamshuipo	3572 0673
7	Hong Kong Children & Youth Services Sane Centre	Tsuen Wan & Kwai Tsing	2402 1010
8	Caritas HUGS Centre	Tuen Mun	2453 7030
9	ELCHK, Enlighten Centre	Yuen Long	2446 9226
10	Hong Kong Sheng Kung Hui Welfare Council Neo-Horizon	Sha Tin	8202 1313
H	Cheer Lutheran Centre	Tai Po & North	2660 0400

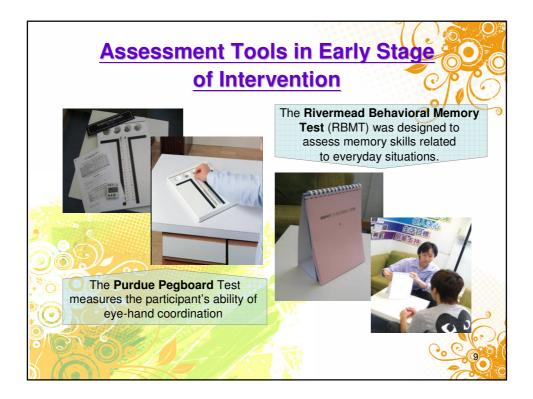














	scent Substance A ed Medical Consul	1 1 1 1 1 1 1 1 1 1 1 1 1 1 1 1 1 1 1		
Der	mographic Data	No. of Cases	%	
Gender	Male	179	56.1%	
	Female	140	43.9%	
	12-14	39	12.2%	
A	15-17	118	37.0%	
Age	18-20	101	31.7%	
	21 or above	61	19.1%	
	All	Mean= 17.	84 year-old	
$\delta \mathcal{Y}$	First time to take drug Mean= 14.21 Year(s) of drug experience Mean=3.63		21 year-old	
NO85°			63 years	
Educational /	Student	129	40.4%	
Employment	Employed	83	26%	
Status	Unemployed	107	33.5%	
A	QUE / N			

	cent Substance		
v	ariables	No. of Cases	%
Drug history	Family member	73	22.9%
	Boy/girl friend	118	37.0%
Second Electron	eatment experience ding CCPSAs)	30	9.4%
Motivation bef	ore joining the project	(1-10, 10 hi	ghest) Mean=7.04
Motivation to qui	t drug during first intake	(1-10, 10 hi	ghest) Mean=6.93
Drug Freq	Everyday	69	21.6%
	1-6 time(s) / week	153	48.0%
	Less than 1/ week	97	30.4%
	LE IN		

Attended Medical Const		
Main type of drug abuse (within last 6 months)	No. of Cases	%
Ketamine	245	76.8%
lce	36	11.3%
MDMA	10	3.1%
Cocaine	9	2.8%
Cough Medicine	7	2.2%
Cannabis	6	1.9%
Give m <mark>e Five</mark>	5	1.6%
Organic Solvents	1	0.3%

Adolescent Substance Abusers Who Had Attended Medical Consultation (N=319) (4)			
Main reasons of drug abuse	No. of Case	%	
Boredom/low mood/anxiety	142	44.5%	
Peer influence/togetherness	100	31.3%	
Get high feeling	38	11.9%	
Avoid sickness without drug	10	3.1%	
Influence by girl/boy friend/spouse	9	2.8%	
Curiosity	8	2.5%	
O O O Others	12	3.8%	
		00	

Adolescent Substance Abusers Who Had Attended Medical Consultation (N=319) (5)			
Smoking/Drin	king/Poly-drug use	No. of Cases	%
Smoking (within a month)		298	93.4%
Drinking (within a month) Drinking mixed with drug		214	67.1%
		101	31.7%
	In last week	30	9.4%
Poly-drug use	In last month	57	17.9%
	In last 6 months	116	36.4%
			00

Adolescent Substance Abusers Who Had Attended Medical Consultation (N=319) (6)			
Nature of referring units	No. of Case	%	
Youth Outreaching Team	61	36.3%	
CCPSA	47	28.0%	
Youth Night Drifters	22	13.1%	
School Social Work	16	9.5%	
Integrated Children and Youth Services Centre	10	6.0%	
Integrated Family Service Centre	4	2.4%	
Others	8	4.8%	
		00	







